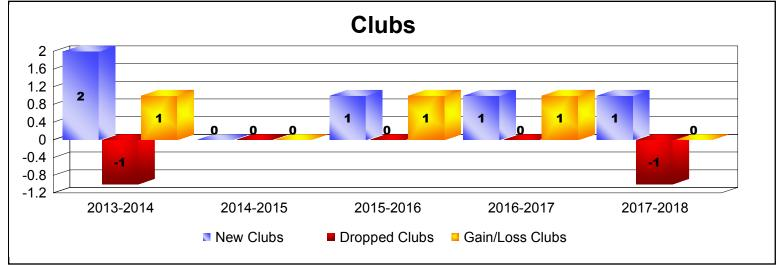
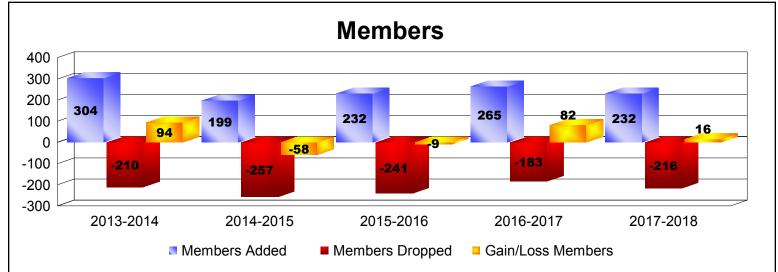
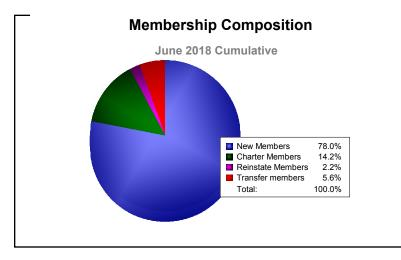
District D 1

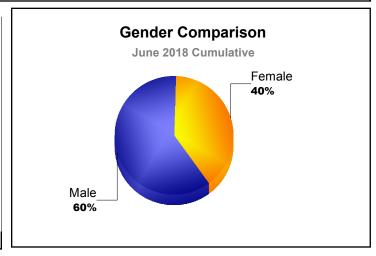
As of June 2018 Cumulative

Year	New Clubs	Dropped Clubs	Gain/ Loss Clubs	New Members	Charter Members	Reinstate Members	Transfer Members	Total Member Added	Total Members Dropped	Gain/ Loss Members
2013-2014	2	-1	1	210	70	20	4	304	-210	94
2014-2015	0	0	0	159	11	29	0	199	-257	-58
2015-2016	1	0	1	172	45	14	1	232	-241	-9
2016-2017	1	0	1	226	23	5	11	265	-183	82
2017-2018	1	-1	0	181	33	5	13	232	-216	16
Average	1	0	1	190	36	15	6	246	-221	25









MBR0065 Page 1 of 1 8/27/2018 9:21:44AM